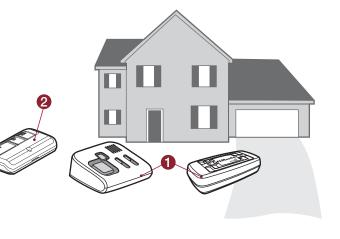
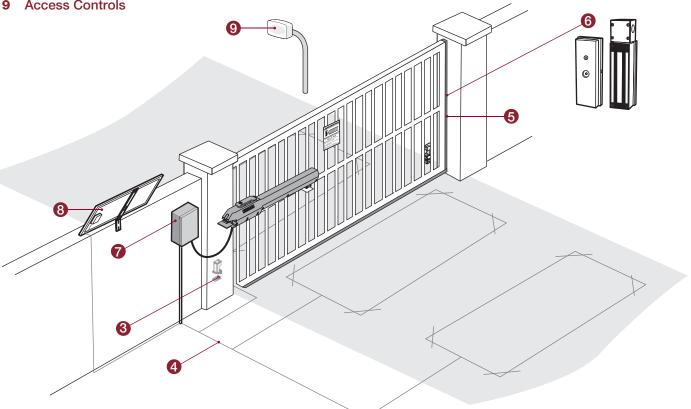
Model LA500DC

Gate Operator and Accessory Site Plan

- 1 MyQ® Enabled Indoor Controls
- 2 Remote Controls
- 3 Photoelectric Sensors
- 4 Loop Detectors
- 5 Edge Sensors
- 6 Locks
- 7 Control Box
- 8 Solar
- 9 Access Controls





LiftMaster gate operators comply with UL 325 standards. Important: To be compliant with UL 325 and industry safety guidelines, gualified monitored external entrapment protection devices such as photoelectric sensors or edge sensors are required to be installed with this operator

ORDER SUMMARY		
Customer:		Date:
Project:		
Architect/Engineer:		
Contractor:		
Gate Length (ft.):	Gate Weight (lbs.):	Solar (Y/N):
Power Source (120 or 240 VAC):		·

LiftMaster.com

□ 828LM*

LiftMaster Internet Gateway

Imagine your Customers being at the office and receiving an alert if they left their garage or gate open. Or being able to turn on their lights before they get home. The LiftMaster 828LM Internet Gateway, which connects to your Customer's router and enables smartphone control, does this by letting them monitor, open and close their garage door or gate from anywhere and control home lighting.

829LM

Garage and Gate Monitor

Monitor and close up to four garage doors or gate operators from any room in the house.

811LM

Universal DIP Single-Button Remote Control

This remote control is deal for applications such as gated communities or commercial applications requiring a large number of remotes for a common entrance.

☐ 892LT

2-Button Security+ 2.0™ **Learning Remote Control**

This remote control is ideal for gated communities. One button can control a gate operator and the other can control a garage door. It can also be programmed to different codes and frequencies.

■ 894LT

4-Button Security+ 2.0™ **Learning Remote Control**

This remote control is ideal for gated communities. One button can control a gate operator and the others can control a garage door. It can also be programmed to different codes and frequencies.

CPS-RPEN4GM

Photoelectric Sensor

The photoelectric sensors are designed to detect an obstacle in the path of the electronic beam and stop the operator. Includes mounting brackets.

_ LOOPDETLM

Plug-In Loop Detector

Plug-in Loop Detector, (LOOPDETLM) innovative design includes 8 sensitivity settings & boost, ensures vehicles are easily identified.



☐ 65-MG020-5

Sensing Edge

Standard edges will cause a gate to stop or reverse when it meets an obstruction while closing. Edge length is 5 ft.



☐ MG1300

Magnetic Gate Lock

LiftMaster Elite Series® Maglock (MG1300) Securely holds the gate in the closed position keeping unwanted visitors out. (1300lb holding force)



LA500CONTXLMDC

Large Metal Control Box

Double the interior room of a standard control box allowing space for additional accessories. Lockable with padlock.



SOLPNL10W12V

☐ SOLPNL20W12V

20 Watt 12V Solar Panel

Ideal for remote and sunny areas without access to an AC outlet. Two 12V Solar panels required for 24V operators such as the LA500.

Telephone Entry System The EL25 is a beautifully

system for private residences,



KPR2000

Single Entry Access Control

The KPR2000 is a feature-rich Keypad and proximity card reader access controller that is simple to install and looks great. making it an excellent choice for both residential and commercial applications.



* LiftMaster® Internet Gateway Accessory functionality is dependent on communication with a MyQ® Enabled gate operator. MyQ® Technology communication can be limited by distance and type of exterior building materials. A general range estimate is 300 ft.







10 Watt 12V Solar Panel

EL25

Residential and Commercial

engineered telephone entry yet fully adaptable for use in apartment buildings, condo complexes, office parks and commercial sites.

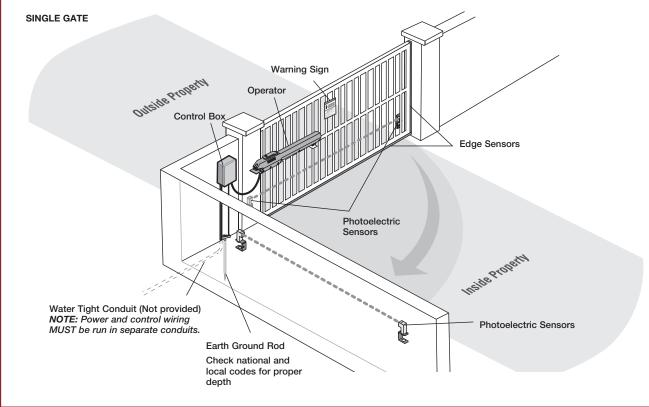
Keypad and Proximity Reader

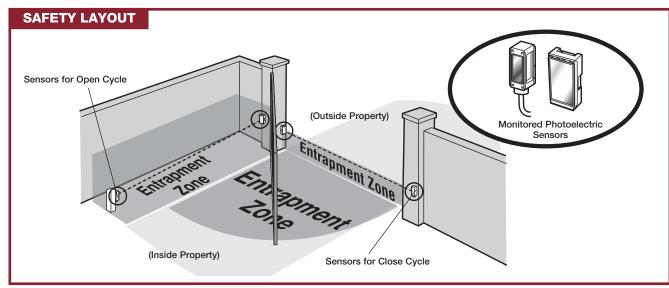


Model LA500DC

OPERATOR POWER SOURCE 120 Vac 240 Vac Wire Gauge 350 feet (107 m) 1,150 feet (351 m) 12 525 feet (160 m) 1,850 feet (564 m) 850 feet (259 m) 2,950 feet (899 m) 10

TYPICAL INSTALLATION





© 2014 LiftMaster All Rights Reserved 845 Larch Ave., Elmhurst, IL 60126 LiftMaster.com 01-37339

Installation Blueprint

